## Graphic Communication

Welcome

To be able to understand course expectations and assessment grid criteria.

To be able to understand the main elements of the project theme, AO1.

To be able to take primary photos from a range of angles and begin media studies, exploring pencil. AO2/3.

#### **STARTER**

## Find somebody who...

- 1. Has a brother and a sister......
- 2. Has raised money for charity.....
- 3. Has a pet snake.....
- 4. Is doing Art and Photography at Onslow....
- 5. Has an allergy.....
- 6. Has an interesting fact...
- Write down their name next to each question.
- Only use each name once.



To be able to understand course expectations and assessment grid criteria.

To be able to understand the main elements of the project theme, AO1.

To be able to take primary photos from a range of angles and begin media studies, exploring pencil. AO2/3.

#### **Art and Design titles**

All titles explore practical and critical/contextual work through a range of processes and media.

**Art, Craft and Design:** through a broad-based course of study, developed through a range of 2D, 3D and time-based processes and media, drawn from disciplines from **at least two** of the other five endorsed titles in Component 1, with study of **one or more** disciplines in Component 2.

**Fine Art:** through the disciplines of painting and drawing, printmaking, sculpture, lens-based image making.

**Graphic Communication:** through the disciplines of advertising, illustration, branding, information design.

**Textile Design:** through the disciplines of textiles for interiors, fine art textiles, fashion textiles.

**Three-dimensional Design:** through the disciplines of spatial design, product design, design crafts.

**Photography:** through the disciplines of film-based photography, digital photography, film and video.



#### **Additional guidance**

#### **Drawing**

Drawing is an essential skill for studying art and design at GCE and degree level. It forms a core element of the practice of artists, craftspeople and designers. It can take many forms; at its simplest and most direct it consists of marks of pencil or pen on paper, though it can employ any media and be applied in two and three dimensions or time-based media. Drawing in the context of this qualification is taken to mean the following: recording the observed world, using mark-making in appropriate media; exploring ideas visually, through the act of mark-making; investigating, through the exploration of drawing media to find new ways of expressing ideas, feelings or observations; experimenting with various tools, materials and techniques. Further details are given in the following sections.

#### **Annotation**

Notes can be used to annotate visual work, to reflect on students' own work and that of others, as a development log and to record notes on experiments, ideas or visits. Students should aim to use specialist terminology and vocabulary relevant to art and design in their annotations.

#### **Personal study**

The personal study, which is an assessed element of Component 1, is a separate piece of writing which must comprise a minimum of 1000 words of continuous prose. Further details are outlined in the section on Component 1,

#### Critical and contextual knowledge and understanding

Along with written annotation, an important aspect of student progression in art and design is the application of critical and contextual knowledge and understanding, and an ability to express and justify ideas. Developments of these aspects are integrated within practical work, written annotation and the spoken word. They may be honed, for example, through practical visual analysis; by using the spoken word in a critique, a discussion or an interview; through investigation of some aspect of art and design, e.g. from a museum, gallery or site visit. Students should develop a critical understanding of their own work and appreciate it in relation to historical and contemporary contexts. In the broadest sense, this may be through looking at art, craft and design in galleries and museums, through various media, in the designed world and in understanding how art and design relates to everything around them. Students should consider the impact of global influences, cultures and traditions both past and present, particularly those that are influential in relation to technique, colour, symbolism, ritual, social climate and location. Environmental and social issues have long been a source of work and debate for artists and designers, with issues such as poverty, sustainability, consumption and political movements stimulating points of creative investigation.

#### Digital and non-digital media

While digital media offers new possibilities for making art and design, many of the underlying principles are common to non-digital media. Formal elements apply in the same way, although there are fundamental differences between screen-based and print-based images, such as the potential for different forms of interaction. Many types of digital media are relatively new, while others extend the functions of non-digital media. They are subject to continual change in techniques and processes both in their own right and in the way they interact with non-digital media. Digital media can function as a tool, a process, a method of dissemination and a means of interaction with any audience. Students can work entirely in digital media or entirely in non-digital media, or in any combination of the two, provided the Assessment Objectives are addressed. Further guidance on how digital and non-digital media may be applied is given in the title sections.

To be able to understand course expectations and assessment grid criteria.

To be able to understand the main elements of the project theme, AO1.

To be able to take primary photos from a range of angles and begin media studies, exploring pencil. AO2/3.

#### Content and Course Structure

## Art and Design (Graphic Communication) (9GC0): Introduction

Graphic communication conveys information and ideas through visual means. The critical element for a graphic designer is the effective communication of a message or idea through the organisation of images and words. The scope of graphic communication has been extended through the growth of design applications in the home and in public and through the development of the internet. Graphic designers need to understand user and audience needs and how these groups respond to various forms of visual communication; as well as how changes to working practices lead to new forms of communication and presentation

#### Disciplines within graphic communication

For the purposes of this qualification, graphic communication is sub-divided into the following four disciplines:

- advertising
- illustration
- branding
- information design.

Students will be required to work in one or more of the disciplines to communicate their ideas. By working across disciplines, they will extend their understanding of the scope of graphic communication; by focusing on one discipline, they will gain a deeper understanding of specific processes within graphic communication.

#### **Drawing and other materials processes**

Drawing in the context of graphic communication forms an essential part of the development process from initial idea to finished product; from rough sketches to diagrams setting out designs, including digital drawings. Students should use a variety of tools and materials, as appropriate, for recording their surroundings and source materials. Students must be alert to the possibilities offered by a range of materials, techniques and processes within graphic communication and of the important role of signs and symbols. They must be able to balance aesthetic and commercial considerations when producing graphic solutions to defined problems.

As well as developing skills in their use, students should become aware of and be able to judge when it is appropriate to use traditional or computer-based methods within graphic communication processes, for example in developing roughs, layouts and mock-ups of potential design solutions, in recording and developing ideas and for final designs and presentation. Sometimes ideas or feelings need to be recorded and developed rapidly; the keys to rapid execution are familiarity with and availability of materials. Students should consider the application and implications of new and emerging technologies that can be used in conjunction with traditional and digital graphic communication materials.

#### **Contextual understanding and professional practice**

Contexts for graphic communication can be found in a wide range of sources; for example, from historical collections and museums, contemporary graphic communication shows and fairs, the local environment of signage, advertising and branding, films, architecture, music, literature and nature. Students should consider the issues, opportunities and constraints involved in image and content copyright. They should be aware of the circumstances and conditions in which it is acceptable to incorporate images and design concepts originated by others, and of the appropriate steps to take to ensure permission to reproduce their own work is suitably managed.

## Students are required to develop the knowledge, skills and understanding. When undertaking work in graphic communication, students should also engage with:

- how audiences may respond to the use of words, images and how the formal elements evoke responses in the viewer
- the basic typographical and layout requirements for digital and print-based products
- sustainable materials and production processes in the construction of work
- the potential of collaborative working methodologies in the creative process.

#### **Advertising**

Students will develop integrated knowledge, skills and understanding of the following:

- how graphic communication is used to convey information, arouse interest, tell stories, create brand recognition, sell a product or service, promote brand loyalty
- the role of graphic communication within marketing strategies, promotional campaigns, corporate identity design, logo design
- design briefs, clients, audiences, web-based and digital advertising, use of social media
- the use of images and typography in advertising, such as photography, animation and video.

#### Illustration

Students will develop integrated knowledge, skills and understanding of the following:

- the relationships between illustration and narrative
- illustration briefs, clients and audiences
- thumbnails, sketches, dissections, plans and elevations
- the use of digital technology such as photo-editing and vector-based software alongside and in combination with traditional wet and dry working processes
- illustration for a variety of purposes, such as book, magazine, advertising, covers, web-based, interactive
- infographics as a way of communicating data through imaginative charts and diagrams.

#### **Branding**

Students will develop integrated knowledge, skills and understanding of the following:

- how packaging is determined by its contents
- marketing briefs, clients and audiences, brand identity, brand loyalty
- making suitable production drawings, which may include computer-generated ideas and developments
- surface images, illustration decoration or pattern for packaging
- development and construction of three-dimensional prototypes, considering production materials, recyclable design, using sustainable or renewable materials
- planning and developing procedures for reproduction and manufacture
- specifying sustainable materials and production processes that are suitable for recycling and/or reuse
- the legal requirements for information that must be included on certain types of packaging, and for barcoding and tracking.

#### Information design

Students will develop integrated knowledge, skills and understanding of the following:

- letter forms, font types, serif and sans serif fonts, leading, paragraph indents, hanging indents, justification, alignment, headings, kerning and sub-headings
- typographical requirements for digital and print-based products, such as magazine design, newspaper design, web page design, leaflet and poster design
- the appropriate use of templates, page layout, style sheets, image manipulation, compression, workflow and file types
- 3d digital graphic techniques, such as modelling objects, rotation, lathing, extruding, linking, creating and applying textures and lighting effects
- moving image/time-based digital graphic techniques, such as storyboarding, sound, animation, colour consistency
- the appropriate use and combination of words, visual 2D and 3D representations, time and desired user behaviours and responses
- interface design, such as the use of symbols and words to aid and enhance navigation, principles of control panel display, use of navigational structures and levels
- a variety of presentation formats for different audiences, such as web-based, projection, touch-screen, mobile phones, DVD, downloadable content.

## For all titles, students are required to develop practical and theoretical knowledge and understanding of:

For all titles, students are required to develop practical and theoretical knowledge and understanding of:

- relevant materials, processes, technologies and resources
- how ideas, feelings and meanings can be conveyed and interpreted in images and artefacts
- how images and artefacts relate to the time and place in which they were made
- and to their social and cultural contexts
- continuity and change in different genres, styles and traditions
- a working vocabulary and specialist terminology.

#### For all titles, students are required to develop the skills to:

- record experiences and observations in a variety of ways using drawing or other appropriate visual forms; undertake research; gather, select and organise visual and other appropriate information
- explore relevant resources; analyse, discuss and evaluate images, objects and artefacts; make and record independent iudgements
- use knowledge and understanding of the work of others to develop and extend thinking and inform own work
- generate and explore potential lines of enquiry using appropriate media and
- techniques
- apply knowledge and understanding in making images and artefacts; review and modify work; plan and develop ideas in the light of their own and others' evaluations
- organise, select and communicate ideas, solutions and responses, and present them in a range of visual, tactile and/or sensory forms.

## Continued: For all titles, students are required to develop practical and theoretical knowledge and understanding of:

#### Developing students' knowledge, skills and understanding in art and design

- Students need opportunities to generate ideas and research from primary and contextual sources, record their findings, experiment with media and processes, and develop and refine their ideas towards producing outcome(s). It is essential that students review their progress at appropriate points in the development of their work. Each component aims to develop students' ability to generate and develop ideas for their practical work and to build contextual understanding, from either a self selected or teacher—negotiated focus. Students will be required to:
- develop ideas through sustained and focused investigations informed by contextual and other sources, demonstrating analytical and critical understanding
- explore and select appropriate resources, media, materials, techniques and processes, reviewing and refining ideas as work develops
- record ideas, observations and insights relevant to intentions, reflecting critically on work and progress
- present a personal and meaningful response that realises intentions and, where appropriate, makes connections between visual and other elements .

#### For all titles, students should also:

- understand how ideas generate starting points for art and design practice and form an integral part of the creative process
- understand how images and artefacts relate to ethical and political contexts
- undertake sustained development and refinement of ideas
- develop their visual language to communicate ideas
- demonstrate skilful use of the formal elements, including line, tone, colour, shape, pattern, texture, form and structure
- record evidence of their progress, in an on–going critical and analytical review
- respond to a theme, stimulus or ideas
- make connections between their investigations and creative intentions
- realise intentions
- produce and present outcome(s).

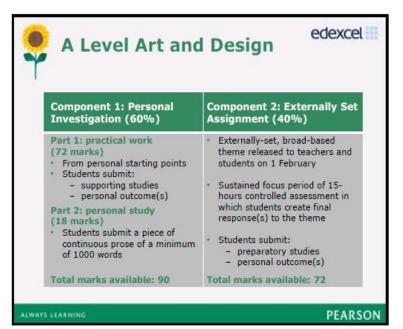
#### Exam board: Pearson Edexcel

#### Component 1: Personal Investigation

#### Overview

This component is weighted 60% of the total qualification.

This component incorporates three major elements: supporting studies, practical work and a personal study of a minimum 1000 words of continuous prose.



#### Component 2: Externally Set Assignment

#### Overview

This component is weighted 40% of the total qualification.

This component incorporates **two major elements: preparatory studies** and **the 15-hour period of sustained focus**. The Externally Set Assignment represents the culmination of the GCE Qualification allowing students to draw together all the knowledge, understanding and skills developed throughout. The Externally Set Assignment consists of one broad-based thematic starting point to which students respond by developing a portfolio of practical work and final outcome(s).

The Externally Set Assignment comprises an externally set theme with suggested starting points. Students will need to develop their own personal work from this theme and related starting points.

To be able to understand course expectations and assessment grid criteria.

To be able to understand the main elements of the project theme, AO1.

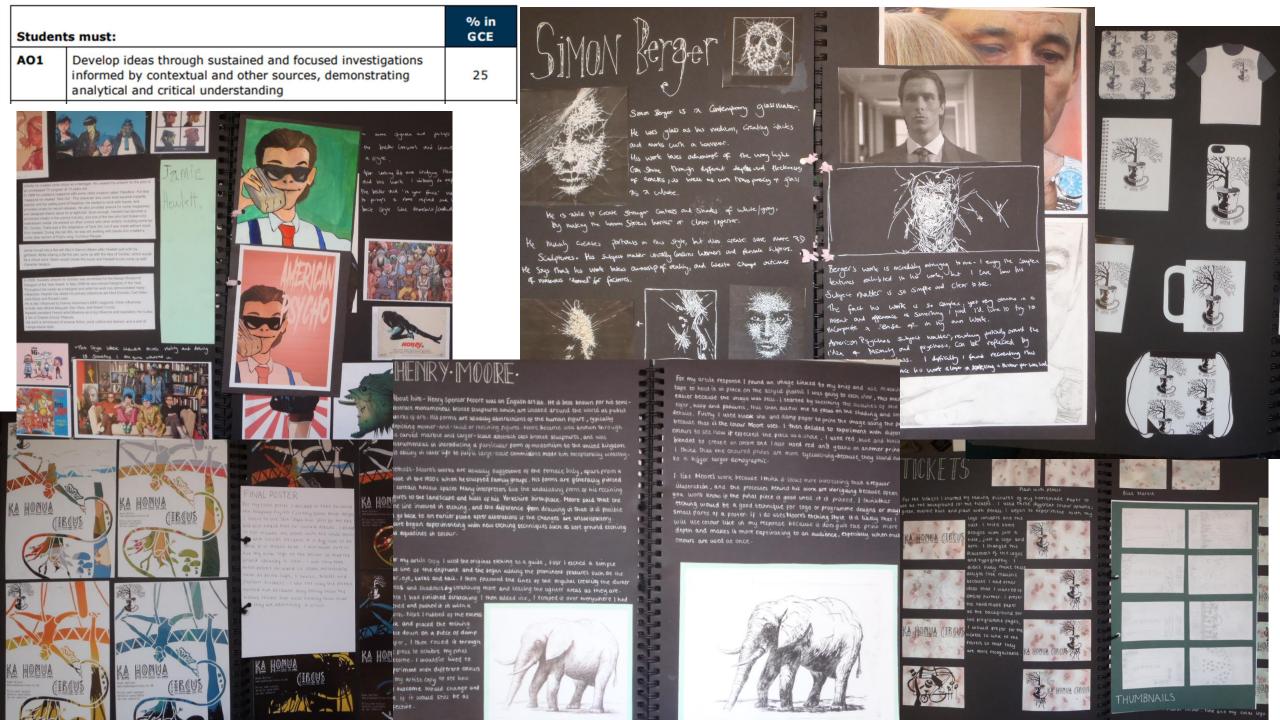
To be able to take primary photos from a range of angles and begin media studies, exploring pencil. AO2/3.

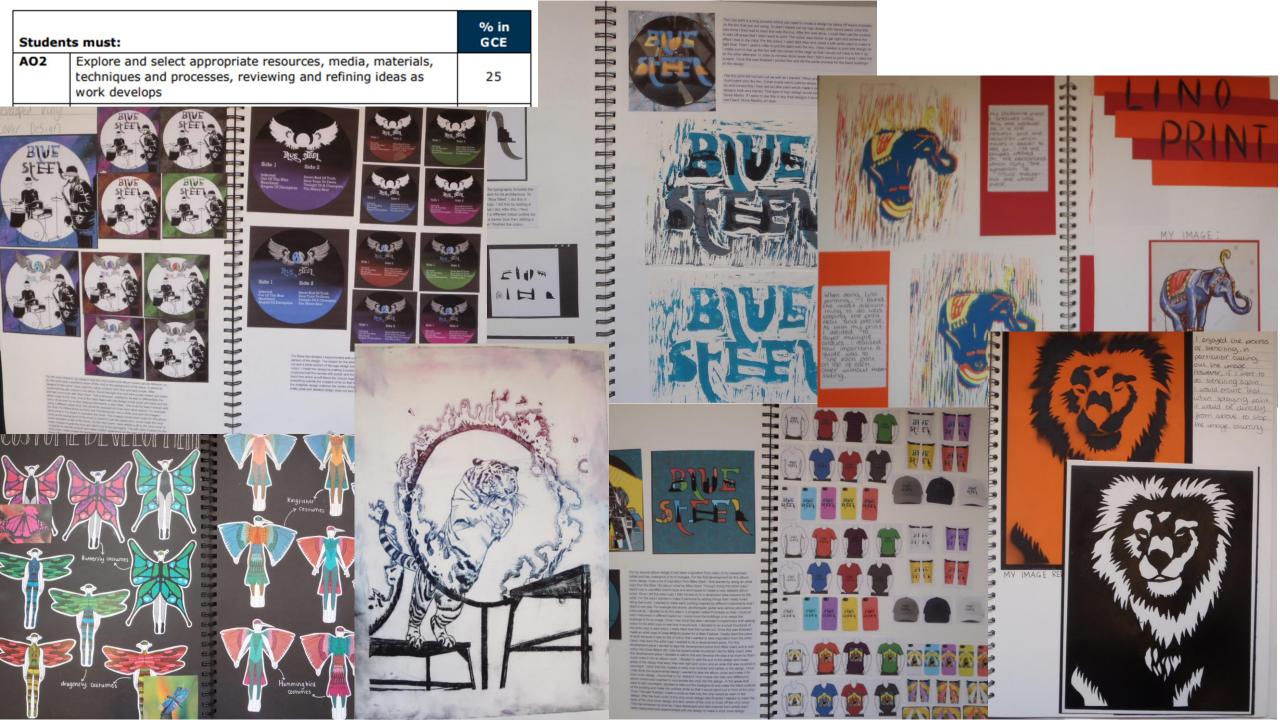
#### **Assessment Objectives and weightings**

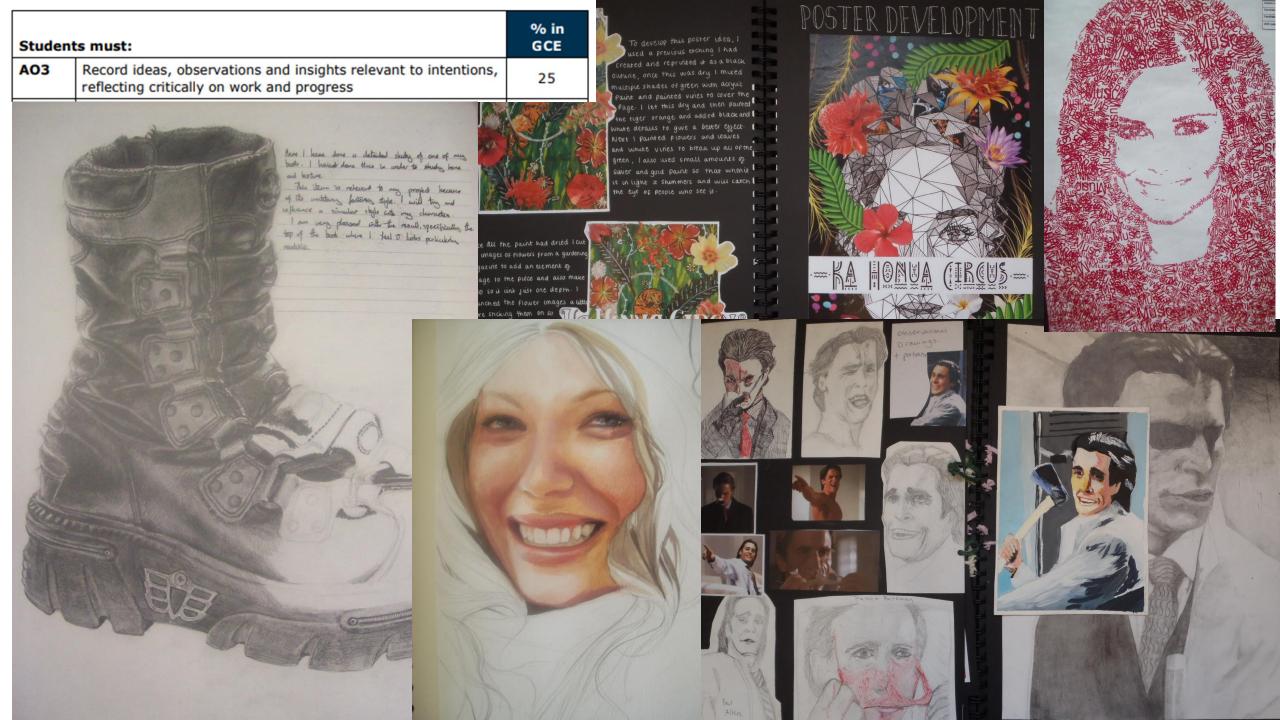
All student work will be assessed against the following Assessment Objectives


Assessment Objectives are equally weighted in this qualification.

Student	ts must:	% in GCE
A01	Develop ideas through sustained and focused investigations informed by contextual and other sources, demonstrating analytical and critical understanding	25
AO2	Explore and select appropriate resources, media, materials, techniques and processes, reviewing and refining ideas as work develops	25
АОЗ	Record ideas, observations and insights relevant to intentions, reflecting critically on work and progress	25
A04	Present a personal and meaningful response that realises intentions and, where appropriate, makes connections between visual and other elements	25
	Total	100%









Centre number:		Title:		Candidate name:	
A level asse	essment grid – practi	cal work and a	nnotation	Candidate number:	

We recommend using the A level Practical Performance Calculator to establish a mark for each Assessment Objective. Marks should then be transferred to the assessment grids below.

The following grid relates to **all A level student practical work and annotation**, and should be used to mark all titles. The grid assesses all four Assessment Objectives equally. All four Assessment Objectives must be met in each component. A mark out of 18 should be awarded for each Assessment Objective. The four Assessment Objective marks should then be added together to give a total mark out of 72 for practical work and annotation in each component.

Assessment Objectives	0	Level 1 LIMITED ABILITY			Level 2 BASIC ABILITY			Level 3 EMERGING COMPETENT ABILITY			Level 4 COMPETENT AND CONSISTENT ABILITY			Level 5 CONFIDENT AND ASSURED ABILITY			Level 6 EXCEPTIONAL ABILITY		
A01	0	1	2	3	4	5	6	7	8	9	10	11	12	13	14	15	16	17	18
Develop ideas through sustained and focused investigations		Development of ideas shows limited ability			Developmen ability	t of ideas sho	ws basic	Development of ideas shows emerging competence in ability				nt of ideas shound consistent		Developmen and assured	t of ideas sho ability	ws confident	Developmen exceptional	t of ideas sho ability	ws
informed by contextual and other sources, demonstrating analytical and critical	Sustained and focused investigations show limited ability, partially informed by contextual and other sources Limited ability in analytical and critical			lly informed	are basic, pa	nd focused inv irtially informe ind other source	d by	show emerging competence, informed			Sustained and focused investigations are competent and consistent, informed by contextual and other			are confident informed by	nd focused inv t and assured contextual an	, thoroughly	Sustained and focused investigations are exceptional, thoroughly informed by contextual and other sources		
understanding	rew	Limited abilit understandin	ty in analytica ng	and critical	Basic analyti understandir	ical and critica ng	1	Emerging com and critical uni		alytical		and consistent understanding		Confident an critical under	nd assured and retanding	alytical and	Exceptional understandi	analytical and ng	critical
A02	0	1	2	3	4	5	6	7	8	9	10	11	12	13	14	15	16	17	18
Explore and select appropriate resources, media, materials, techniques and processes, reviewing and refining ideas as work develops	No rewardable material	approp Limited abili	ty to explore a riate to intent ty to review as as work develo	ions nd refine	Basic ability to explore and select appropriate to intentions Basic ability to review and refine ideas as work develops			Emerging competence in ability to explore and select appropriate to intentions Emerging competence in ability to review and refine ideas as work develops			Competent and consistent ability to explore and select appropriate to intentions  Competent and consistent ability to review and refine ideas as work develops			Confident and assured ability to explore and select appropriate to intentions Confident and assured ability to review and refine ideas as work develops			Exceptional ability to explore and select appropriate to intentions Exceptional ability to review and refine ideas as work develops		
A03	0	1	2	3	4	5	6	7	8	9	10	11	12	13	14	15	16	17	18
Record ideas, observations and insights relevant to intentions, reflecting critically on work and progress	No rewardable material	relevant to it	ty to reflect cr	,	relevant to i	to reflect criti		Ability to record shows emerging competence and relevance to intentions Emerging competence in ability to reflect critically on work and progress			consistent, a Competent a	cord is compet and relevant to and consistent ally on work as	intentions ability to	assured, and Confident an	ord is confide d relevant to it d assured abi work and prog	ntentions lity to reflect	Ability to record is exceptional and relevant to intentions  Exceptional ability to reflect critically on work and progress		
A04	0	1	2	3	4	5	6	7	8	9	10	11	12	13	14	15	16	17	18
Present a personal and meaningful response that realises intentions and, where appropriate, makes connections between visual and other elements	No rewardable material	and meaning Limited abilit	ty to present a gful response ty to realise in ctions where a	tentions and	meaningful r Basic ability	to present a presponse to realise inte	ntions and	present a personal and meaningful response Emerging competence in ability to realise intentions and make			present a per response Competent a realise inten	and consistent ersonal and me and consistent tions and mak where approp	ability to	Confident and assured ability to present a personal and meaningful response Confident and assured ability to realise intentions and make connections where appropriate			Exceptional ability to present a personal and meaningful response Exceptional ability to realise intentions and make connections where appropriate		

	Recording of marks for all A level practical work and annotation											
Component	AO1 marks: indicate a mark out of 18	AO2 marks: indicate a mark out of 18	AO3 marks: indicate a mark out of 18	AO4 marks: indicate a mark out of 18	each component							
Component 1 Personal					Total COMPONENT 1							
Investigation	AO1 mark	AO2 mark	AO3 mark	AO4 mark								
Component 2 Externally					Total COMPONENT 2							
Set Assignment	AO1 mark	AO2 mark	AO3 mark	AO4 mark								

#### A level assessment grid - Component 1 - personal study

The following grid relates only to the personal study, completed as part of Component 1 Personal Investigation. This grid should be used to mark all titles. The grid relates to all four Assessment Objectives equally. All four Assessment Objectives must be met in the personal study. A mark out of 18 should be awarded for the personal study.

Personal study (A01/A02/A03/	0	1	2	3	4	5	6	7	8	9	10	11	12	13	14	15	16	17	18	Total mark awarded
AO4)	No rewardable material	All level descri in addition to t below Limited ability communication terminology	in use of wr	cription	in addition to below	riptions for Level the level descrip written communit terminology	otion	All level descri in addition to t below Emerging com communication terminology	he level descr petence in use	ption of written	in addition to below Competent a	criptions for Le the level des and consistent munication and	cription use of	Use of writte specialist ter	criptions for Le the level des n communicat minology is co expresses ide	cription tion and infident and	below Use of writte	the level des n communicat minology is ex	cription tion and ceptional	

	Recording of total marks	Total marks for each				
Component	Mark for practical work and annotation	Mark for personal study	component			
Component 1 Personal			Total COMPONENT 1			
Investigation	Out of 72	Out of 18	(out of 90)			
Component 2 Externally			Total COMPONENT 2			
Set Assignment	Out of 72		(out of 72)			

## The Journal Project Supporting studies

LESSON OUTCOMES

To explore ideas and be inspired.

Thursday Evenings

The red one always litup first.

To keep a collection of evidence to support your thinking process.







## **Examples**





#### To explore ideas and be inspired.

To keep a collection of evidence to support your thinking process

#### A5 Journal / Squirrel book

Jose Naranja turns ordinary note books into highly detailed works of art. The artist uses media from watercolours to pencil, includes writing and collected materials like stamps and tickets, and elements of photography.

You should buy or make your own small A5 size journal to use to collect materials, make notes of sketch interesting things as you go through your art course. Start this summer and bring in for September.



#### Your A5 sketch book may include

- Drawings
- Any media: paint, pen, print, pencil...
- Collected papers from e.g magazines
- Lists of names of artists work you like
- Train tickets
- Stamps
- Photos





To explore a range of materials to create interesting backgrounds. To create a still life observational drawing.

#### Ideas of things to include:

- 1. Secondary images e.g animals, flowers, logos.
- 2. Primary photos you take of interesting things
- 3. Artists' work that inspires you
- 4. Information from art trips taken
- 5. Sketches of any of the above
- 6. First hand observation drawings







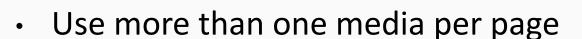


## Journal ideas

#### Be creative:

- Back ground e.g paint or coffee
- Sensory create texture
- Sound, smell, touch, feel
- Blind folded drawing
- Ink / paint drip
- Draw with a found stick
- Brown Paper paper
- Collage photos
- Pen, pencil, fine liner

#### Stretch and Challenge



- Use analytical annotation and key words
- Use words to build your visual story
- Include quotes and facts that connect to your ideas or journey
- Create one detailed page every week
- Focus on skill and detailed drawings
- Use drawing techniques: cross hatching, continuous line, pointillism



LESSON OUTCOMES To explore a range of materials to create interesting backgrounds. To create a still life observational drawing.

#### Extra ideas:

- Paint with coffee
- Collage
- Paint on different surfaces, e.g sand paper, card
- Write poems
- Add quotes
- Write stories
- Record thoughts





### Inspiration Ideas:

























## Holiday Assignment (see separate power point)

You will need to buy an A3 sketch book for your first task which you will continue to work on in Y12

# Now look at exemplar work - take a tour